

Product Usage Guide

Don't forget

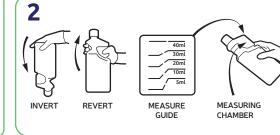
Kitchen Cleaner & Degreaser

Health & Safety Please refer to relevant MSDS



BHygien

1



Tip bottle and use guide to measure correct dilution in the measuring chamber. Remove cap and pour.



eleHyglene

Dilute 10ml of product into a trigger spray

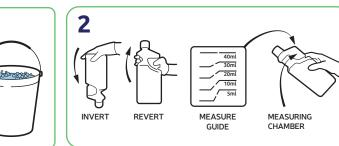
3



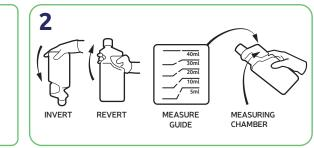
5

BioHygiene special invisible biofilms offer residual protection.

Do not rinse as



Tip bottle and use guide to measure correct dilution in the measuring chamber. Remove cap and pour.



Tip bottle and use guide to measure correct dilution in the measuring Dilute 15ml of product into a trigger spray chamber. Remove cap and pour.

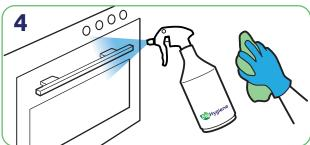


Dilute 60ml of product into a bucket





Allow a few minutes Mop surface. No need to rinse contact time



Spray surface and wipe with a cloth. No need to rinse

For further information and MSDS contact: BioHygiene, Beaufort Studio, Atlantic Wharf, Cardiff, CF10 4AH T: 029 2067 4094 E: info@biohygiene.co.uk www.biohygiene.co.uk